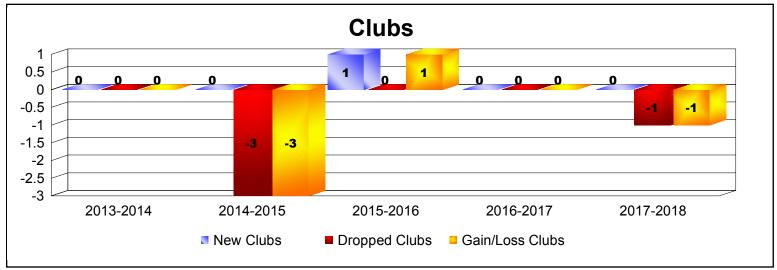
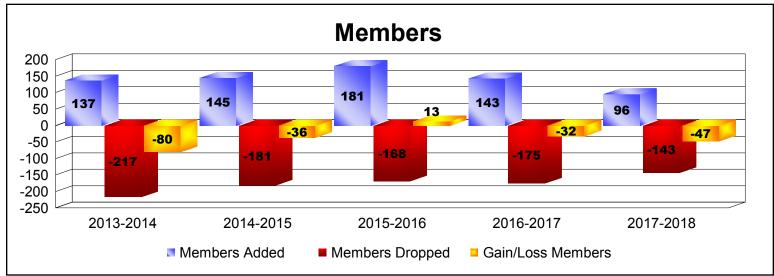
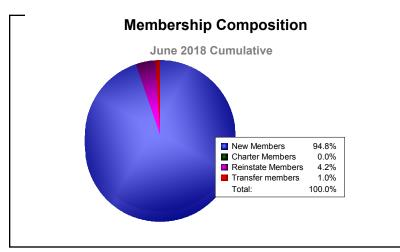
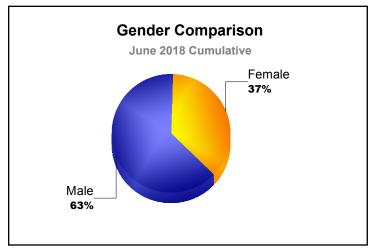
District 20 O As of June 2018 Cumulative

Year	New Clubs	Dropped Clubs	Gain/ Loss Clubs	New Members	Charter Members	Reinstate Members	Transfer Members	Total Member Added	Total Members Dropped	Gain/ Loss Members
2013-2014	0	0	0	113	0	20	4	137	-217	-80
2014-2015	0	-3	-3	120	0	19	6	145	-181	-36
2015-2016	1	0	1	131	32	13	5	181	-168	13
2016-2017	0	0	0	117	0	19	7	143	-175	-32
2017-2018	0	-1	-1	91	0	4	1	96	-143	-47
Average	0	-1	-1	114	6	15	5	140	-177	-36









MBR0065 Page 1 of 1 8/27/2018 9:21:16AM